# DĨATHER'





# THREE PASS THERMAL OIL HEATER

RANGE from 116 to 5815 kW

THERMOCARRIER FLUID	THERMOCARRIER FLUID thermal oil							
WORKING TEMPERATURE	300°C							
MODELS	120	230	350	465	580	700	930	1160
	1500	1900	2300	2900	3500	4650	5800	-

# **DESCRIPTION**

Three pass thermal oil heater. Horizontal design, vertical on request.

DIATHER' is a thermarl oil heater, three pass. It can be operated with liquid or gaseous fuels.

#### Design features:

- Coil: two concentric coils with bottom screen, inserted in the outer shell, hermetically sealed to the smokes, formed by drawn up pipes of seamless steel tubes type, wound in spiral, in quality steel of suitable thickness.
- Bottom: of the boiler body boiler, bolted, insulated and endowed with cleaning door and smoke chamber connection to the chimney.
- Front door: is built in welded steel plate, of wide dimensions to facilitate the operations of maintenance, hinged, insulated with refractory material and endowed with flame sight glass and burner plate.
- Furnace: with passing flame, accessible from the front door.
- The base: is built with a steel frame.
- Insulation: the shell is thermally insulated with a double layer of rock wool cladding, suitably supported and covered externally of aluminum.

## Standard equipment: (1)

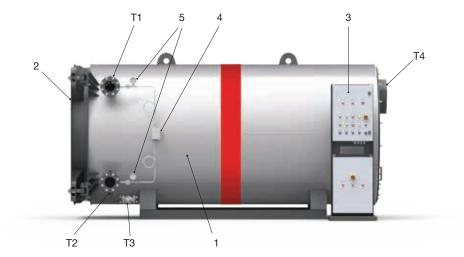
- 2 flanged connections (flow and return) on right-hand side. Left-hand or vertical on request.
- Group of gaskets, bolts and counter flanges for flanged connections.
- 1 differential pressure switch.
- 2 manometers on flow and return manifolds.
- Drain valve.
- Lifting lugs.
- Control board panel IP55 400V 3+N 50Hz
- Document folder enclosing:
  - Manufacturer's Declaration of Conformity.
  - Installation, operation and service manuals.
  - Certificates of safety components.
  - Control board's electric schemes and related Declaration of Conformity.

#### Optional equipment:

- Outer casing in stainless steel
- Single circulation oil pump unit
- Double circulation oil pump unit
- IML OIL Board panel
- V\_ATMO Atmosferic expansion tank
- V\_PRESS Pressurized expansion tank
- V\_OIL Thermal oil collection vessel
- Plant oil loading pump
- DG\_OIL Dearator
- Combustion air preheater
- (1) The quantity and the model may vary according to the configuration.

### MAIN COMPONENTS

- 1. Boiler body
- 2. Front door
- 3. Board panel
- 4. Differential pressure switch
- 5. Manometers on flow and return manifolds
- T1. Flow connection
- T2. Return connection
- T3. Drain
- T4. Chimney connection



## PRODUCT PLUS VALUES

#### COIL

two concentric coils with bottom screen, inserted in the outer shell, hermetically sealed to the smokes, formed by drawn up pipes of "seamless steel tubes" type, wound in spiral, in quality steel of suitable thickness

#### **■** BOTTOM

of the boiler body boiler, bolted, insulated and endowed with cleaning door and smoke chamber connection to the chimney

#### **■ FURNACE**

with passing flame, accessible from the front door

#### ■ FRONT DOOR

of wide dimensions to facilitate the operations of maintenance, hinged, insulated with refractory material and endowed with flame sight glass and burner plate

#### **■ EXTERNAL INSULATION**

made of a double layer of high-density rock wool


#### **■ EXTERNAL CASING**


in aluminium

# TECHNICAL DATA

Model	Nominal output	Nominal input	ΔP smoke side	Oil pump flow rate	Delta T	Head pressure	Pump power	Oil side ΔP	Burner head max. dia.	Burner head min. length	Empty weight
	kW	kW	mbar	m³/h	K	m.c.l.	kW	m.c.l.	mm	mm	kg
120	116.3	134.3	1.5	6.0	40	45	3	26	220	220/300	700
230	232.6	267.6	2.0	10.6	40	49	5.5	23	220	220/300	950
350	348.8	401.0	2.5	15.9	40	48	5.5	25	220	220/300	1250
465	465.1	534.1	3.0	22.0	40	45	5.5	19	240	220/300	1600
580	581.4	668.5	3.2	26.5	40	45	7.5	20	240	220/300	1700
700	697.7	802.1	3.1	31.8	40	45	7.5	23	240	220/300	1800
930	930.2	1069.3	3.5	42.0	40	40	7.5	17	270	220/300	2300
1160	1162.8	1336.8	3.8	50.0	40	46	11.0	25	300	220/300	2800
1500	1511.6	1737.6	4.0	69.0	40	42	11.0	20	360	220/300	3800
1900	1860.5	2138.4	4.2	81.0	40	50	15	27	360	220/300	4200
2300	2325.6	2672.5	4.5	101.0	40	49	15	24	360	220/300	6000
2900	2906.9	3342.0	4.5	126.0	40	60	30	37	430	250/350	8500
3500	3488.4	4009.2	5.0	159.0	40	56	30	32	430	250/350	9000
4650	4651.2	5346.0	6.0	202.0	40	58	37	35	430	250/350	13000
5800	5813.9	6682.7	7.0	252.0	40	58	45	41	430	250/350	15000

# **DIMENSIONS**





Model	W	L	Н	D	E	T1/T2	Т3	T4
	mm	mm	mm	mm	mm	DN	DN	Ø mm
120	930	1570	1170	620	800	32	20	200
230	1060	1810	1300	680	900	40	20	250
350	1060	2120	1300	680	900	50	20	250
465	1240	2250	1490	780	1060	65	20	300
580	1240	2380	1490	780	1060	65	20	300
700	1260	2380	1500	780	1060	65	20	300
930	1370	3000	1610	840	1160	80	20	350
1160	1540	3270	1780	920	1320	100	25	350
1500	1670	3550	1920	1000	1440	100	25	400
1900	1670	3700	1920	1000	1440	125	25	400
2300	1840	4100	2100	1080	1580	125	25	450
2900	2200	4400	2450	1260	1900	150	25	500
3500	2200	4620	2450	1260	1900	150	25	500
4650	2390	5920	2650	1360	2060	200	25	600
5800	2690	6490	2990	1530	2360	200	25	700

# STANDARD DELIVERED EQUIPMENTS

- Three smoke pass diathermic oil boiler
- Outer aluminium casing
- Insulating mattress for burner blast tube
- Group of gaskets, bolts and counter flanges for flanged connections
- Differential pressure switch
- n. 2 manometers in glycerine bath, on flow and return manifolds
- Drain valve

# OPTIONAL EQUIPMENTS

Outer casing in stainless stee



■ IML\_OIL Board panel



■ DG\_OIL Dearator



■ V\_ATMO Open expansion vessel





■ V\_OIL Oil collection vessel



Single circulation pump unit

Volute casing pumps for horizontal installation, back pull-out design, single-stage, ratings and dimensions to EN 733, radially split volute casing, volute casing with integrally cast pump feet, replaceable casing wear rings, closed radial impeller with multiply curved vanes, single mechanical seal to EN 12756, double mechanical seal to EN 12756, drive-end bearings: rolling element bearings, pumpend bearings: plain bearings.

Dual oil circulation pump available, with valves and connection pipes to the heater



System oil loading pump



Combustion air preheater with smooth pipes, designed to increase the heater efficiency by 4/5%